

8385 White Oak Avenue Rancho Cucamonga, CA 91730 909.483.0250 ph. | 909.483.0336 fx.

CLIENT: SMITH & FONG

475 6th Street

San Francisco, CA 94103

Test Report Number: RJ4943-3 Date: September 2, 2016

**SAMPLE ID:** The client identified the following test material as:

Plyboo Liner Line 7. Thickness: 3/4 " inch. ( see photo in Appendix)

SAMPLING DETAIL: Test Samples were submitted to the Laboratory directly by the client. No sampling or

sample preparation were observed by QAI staff.

**DATE OF RECEIPT:** Samples were received at QAI facilities on: August 25, 2016

**TESTING PERIOD:** August 31, 2016.

**AUTHORIZATION:** Testing was authorized by Stacy Willard for proposal 16MB08052R1 signed

August 5, 2016

TEST REQUESTED: Perform standard flame spread and smoke density developed classification tests on

the sample supplied by the Client in accordance with ASTM Designation E84-16, "Standard Method of Test for Surface Burning Characteristics of Building Materials". The foregoing test procedure is comparable to UL 723, ANSI/NFPA No. 255, and UBC

No. 8-1.

TEST RESULTS: Flame Spread Smoke Developed

65 105

\* Note: Due to excessive heat production, the test was terminated early as noted. Had the test continued for the normal 10 minute period, the flame spread value would have remained unchanged. The Smoke

value has been estimated based on the last reading

**CONCLUSION:** When tested in accordance to ASTM E84-16 the tested material resulted in a Class

'B'. Detailed test results are presented in the subsequent pages of this report

**Prepared By** 

Signed for and on behalf of QAI Laboratories, Inc.

Brian Ortega

Senior Fire Technician

Brien Estaga

Drew Mersereau

Laboratory Supervisor



Test Report Number : RJ4943-3 Date: September 2, 2016

Page 2 of 7

**SCOPE:** This fire-test-response standard (ASTM E84 -16) used for the comparative surface burning behavior of building materials is applicable to exposed surfaces such as walls and ceilings. The test is conducted with the specimen in the ceiling position with the surface to be evaluated exposed face down to the ignition source. The material, product, or assembly shall be capable of being mounted in the test position during the test. Thus, the specimen shall either be self-supporting by its own structural quality, held in place by added supports along the test surface, or secured from the back side. The purpose of this test method is to determine the relative burning behavior of the material by observing the flame spread along the specimen. Flame spread and smoke developed index are reported. However, there is not necessarily a relationship between these two measurements.

**USE:** The use of supporting materials on the underside of the test specimen has the ability to lower the flame spread index from those which might be obtained if the specimen could be tested without such support. These test results do not necessarily relate to indices obtained by testing materials without such support.

Testing of materials that melt, drip, or delaminate to such a degree that the continuity of the flame front is destroyed, results in low flame spread indices that do not relate directly to indices obtained by testing materials that remain in place.

This standard is used to measure and describe the response of materials, products, or assemblies to heat and flame under controlled conditions, but does not by itself incorporate all factors required for fire-hazard or fire-risk assessment of the materials, products, or assemblies under actual fire conditions.

**PROCEDURE:** The test is conducted in accordance with ASTM E84-16. A brief overview of the method is as follows: The test specimen, a material between 20 and 24 inches in width by 24 feet +/- 12 inches in length is loaded onto the water cooled ledge of the fire test chamber. The fire test chamber is a rectangular horizontal duct with a removable lid. The inside dimensions are 17 3/4 inches +/- 1/4" wide by 12 inches +/-1/2" deep by 25 feet long. The sides and base of the chamber are lined with an insulated firebrick with pressure tight observation windows down one side for a technician to observe flame progression during the duration of the 10-minute test period. The chamber lid is lowered into test position with non combustible concrete board placed between the specimen and chamber lid. A draft of 240 feet per minute which is maintained inside the test chamber throughout the test period by the means of an electronic fan afterburner and an electronically controlled damper door system located downstream of the test chamber in the exhaust ducting. The test is started when the test flame is ignited at the front of the test chamber. An electronic photocell system located in the exhaust system downstream from the test chamber is used to plot the smoke developed for use in calculating the smoke developed index while a technician plots the flame spread distance used in determining the flame spread index. The test is run for the 10 minute duration or until the flame spread has reached the end of the test chamber. (See Diagrams in the Appendix of this report.)



Test Report Number: RJ4943-3 Date: September 2, 2016

Page 3 of 7

# PREPARATION AND CONDITIONING:

The Sample Material was delivered to QAI in (3) 24" wide by 8 foot long specimens conforming to the chamber dimensions. (See Photos in Appendix of this report). The specimen was placed in the conditioning room (maintained at  $73.4 \pm 5^{\circ}$  F and a relative humidity of  $50 \pm 5\%$ ) for a minimum of 72 hours prior to testing.

# **ASTM E84 TEST RESULTS:**

### **MOUNTING METHOD:**

Samples were Stacked end to end to meet the 24 foot requirement and were self-supported on the test ledge.

CLIENT: Smith & Fong DATE: 8/31/2016

**SAMPLE ID:** Plyboo Liner Line 7. Thickness: 3/4 " inch. ( see photo in Appendix)

SAMPLE IGNITION: 00:49 Minutes / Seconds

MAX FLAME FRONT: 16.0 Feet

TIME TO MAXIMUM SPREAD: 05:11 Minutes / Seconds

**TEST DURATION**: 10 minutes, 00 seconds

**SUMMARY:** FLAME SPREAD: 65 66 Unrounded

SMOKE DEVELOPED: 105 104 Unrounded

### **OBSERVATIONS:**

Sample was resistant to ignition until when the sample ignited and flame progressed down chamber.

#### **CALIBRATION DATA:**

Time to Ignition of Last Red Oak (sec): 54
Red Oak Smoke Area (%A\*Min): 152
Total Fuel Burned (ft³) 50.2



Test Report Number : RJ4943-3 Date: September 2, 2016

Page 4 of 7

# **SUMMARY OF ASTM E84 RESULTS:**

Because of the possible variations in reproducibility, the results are adjusted to the nearest figure divisible by 5. Smoke Density values over 200 are rounded to the nearest figure divisible by 50.

In order to obtain the Flame Spread Classification, the above results should be compared to the following table:

NFPA CLASS	IBC CLASS	FLAME SPREAD	SMOKE DEVELOPED
Α	Α	0 through 25	Less than or equal to 450
В	В	26 through 75	Less than or equal to 450
С	С	76 through 200	Less than or equal to 450

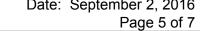
### **BUILDING CODES CITED:**

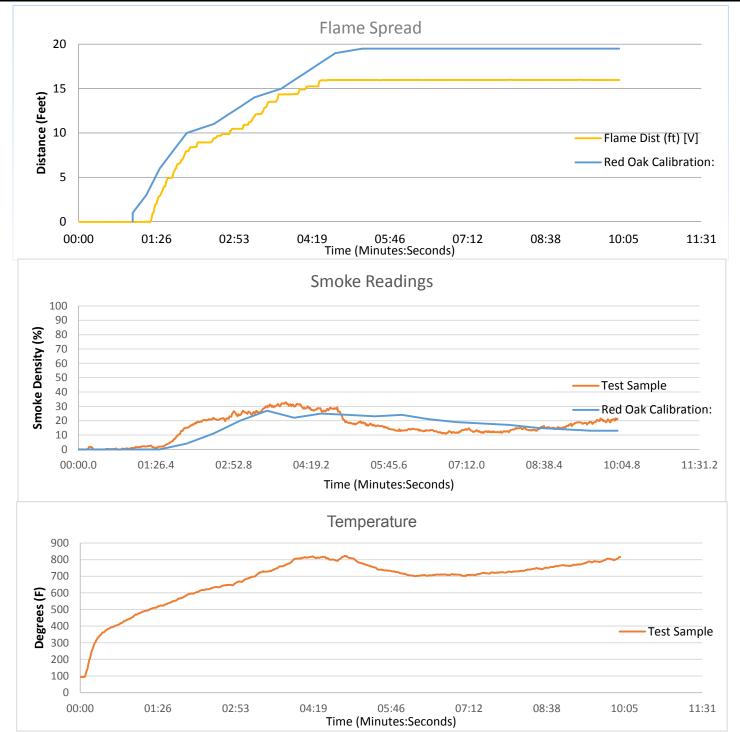
- 1. National Fire Protection Association, ANSI/NFPA No. 101, "Life Safety Code"
- 2. International Building Code, Chapter 8, Interior Finishes, Section 803.



Test Report Number: RJ4943-3

Date: September 2, 2016





THIS REPORT IS THE CONFIDENTIAL PROPERTY OF THE CLIENT ADDRESSED. THE REPORT MAY ONLY BE REPRODUCED IN FULL. PUBLICATION OF EXTRACTS FROM THIS REPORT IS NOT PERMITTED WITHOUT WRITTEN APPROVAL FROM QAI. ANY LIABILITY ATTACHED THERETO IS LIMITED TO THE FEE CHARGED FOR THE INDIVIDUAL PROJECT FILE REFERENCED. THE RESULTS OF THIS REPORT PERTAIN ONLY TO THE SPECIFIC SAMPLE(S) EVALUATED.



Test Report Number: RJ4943-3

Date: September 2, 2016

Page 6 of 7

# **APPENDIX**

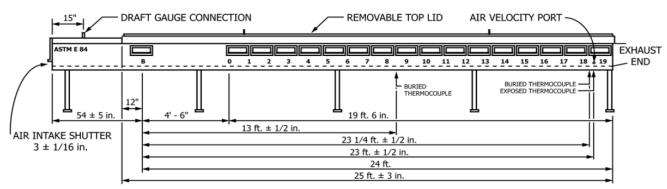
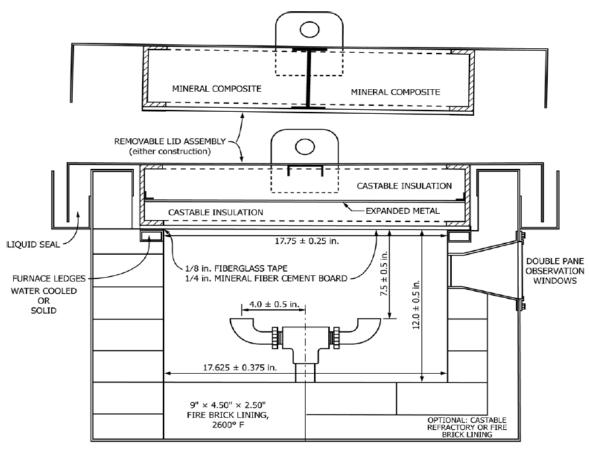


Diagram 1. Lest Chamber side view showing critical dimensions.



**Diagram 2.** Test Chamber looking down chamber showing critical dimensions.

THIS REPORT IS THE CONFIDENTIAL PROPERTY OF THE CLIENT ADDRESSED. THE REPORT MAY ONLY BE REPRODUCED IN FULL. PUBLICATION OF EXTRACTS FROM THIS REPORT IS NOT PERMITTED WITHOUT WRITTEN APPROVAL FROM QAI. ANY LIABILITY ATTACHED THERETO IS LIMITED TO THE FEE CHARGED FOR THE INDIVIDUAL PROJECT FILE REFERENCED. THE RESULTS OF THIS REPORT PERTAIN ONLY TO THE SPECIFIC SAMPLE(S) EVALUATED.



CLIENT: SMITH & FONG Test Report Number: RJ4943-3

Date: September 2, 2016

Page 7 of 7

# **APPENDIX**



Photo 1. Surface of Specimen Tested ( Plyboo Linear Line 7 )

\*\*\*<<<END OF TEST>>>\*\*\*